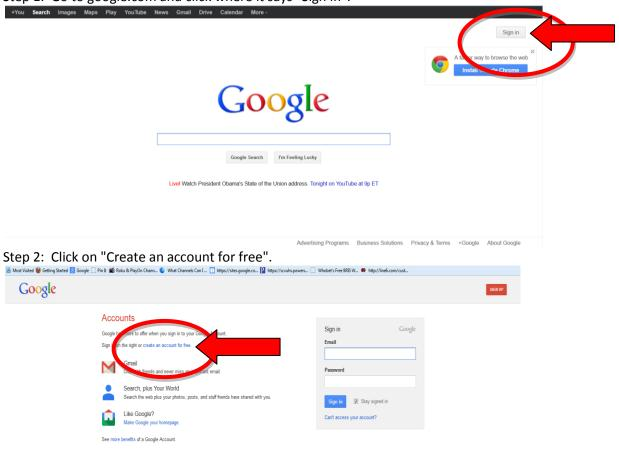
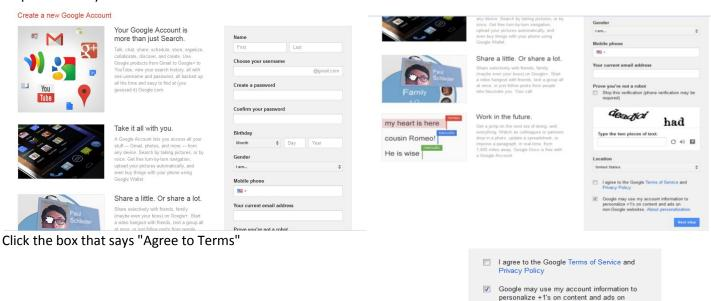
To create a GMail account for login to the Member site:

Step 1: Go to google.com and click where it says "Sign In".



Step 3: Fill out your information:



If I were you, I would unclick the box about using personalized information.

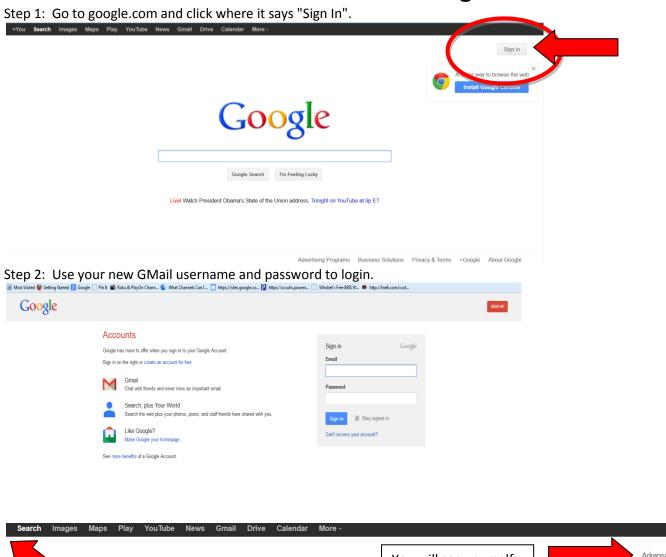
Step 4: Go to the email that you listed as other email and confirm the account.

This new username and password will be your login information for the member site.

Step 5: Send Gmail username to arkansasfrench@gmail.com with your full name so that you can be added to the site. The site may be accessed from our chapter website arkansasfrench.org from Google.

non-Google websites. About personalization

To access the collaborative site from Google:



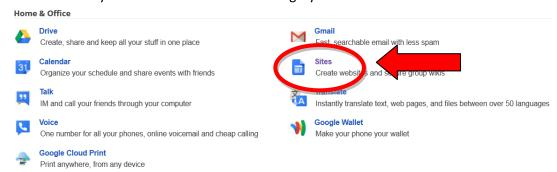


In the menu bar, you may see the option that says "Sites". Click here if you do. If you do not, click on the word "More".

It will give you a drop-down menu. If "Sites" does not appear here, click on even more.



Scroll down until you see "Home and Office" category and click on sites here.



After your name new GMail username has been added to the site, the site link will appear here. Click and you are good to go.

